

AIR MIXER

WIRELESS SAUNA AIR MIXER

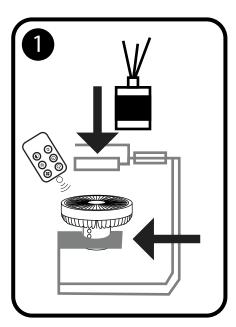
USER MANUAL

Indoor use:

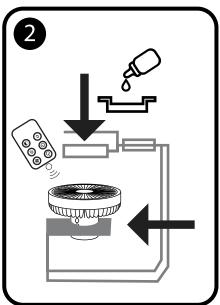
When indoors, you can place the Air Mixer Lux anywhere.

Sauna use:

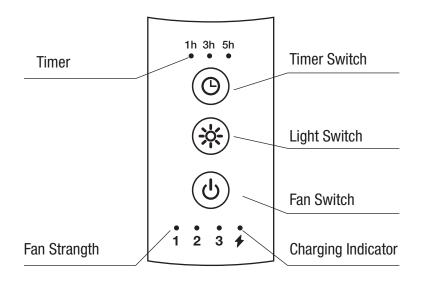
When in Sauna, place the Air Mixer Lux only on the floor!

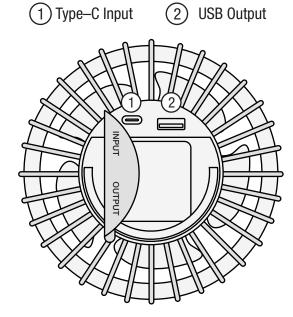


- **1.** Place the Air Mixer onto the bottom rack.
- 2. Place the diffuser into the top slot.
- 3. Activate the Air Mixer with a remote.



- 1. Place the Air Mixer onto the bottom rack.
- 2. Place the diffuser pod into the top slot.
- **3.** Add 5-10 drops of essential oil and 20ml of water onto the diffuser pod.
- **4.** Activate the Air Mixer with a remote.





Parameters

Power Input: DC5.0V/2.0A Operating Current: 0.3 - 1ARated Power: ≤ 10w **Product Weight:** 730g

Battery Capacity: 10000mAh Material: ABS/Silica/PCBA/Al alloy Product Size: 220 x 220 x 270 mm

Made in China

Fan functions

Press the on key for the first time Press the on key for the second time

Intensive mode Press the on key for the third time Press the on key for the fourth time Press the on key for the fifth time

→ Silent mode → Sauna mode → Wind mode

→ Power off

Repeat cycle

LED functions

Press the on key for the first time → Low light Press the on key for the second time ----- Medium light

Repeat cycle

Timer functions

Press the on key for the first time → 1H cycle Press the on key for the second time ------ 3H cycle Press the on key for the third time → 5H cycle Press the on key for the fourth time → Timer off

Repeat cycle

Charging indicator

The blue light stays on when the output USB is working The red light is on when charging The green light stays on when fully charged The red light flashes when the battery is low