

AIR MIXER

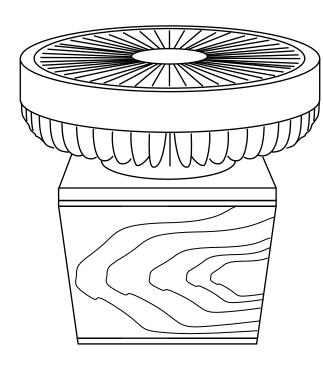
MINI

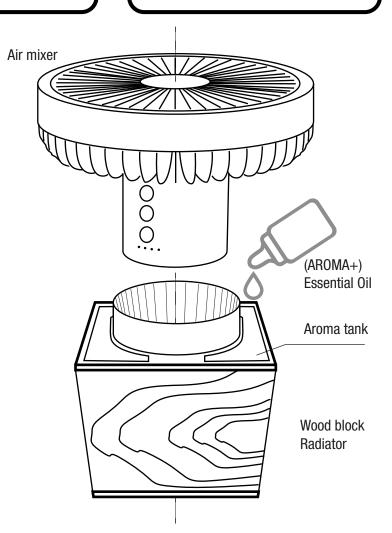
WIRELESS SAUNA AIR MIXER

When using in the sauna, it is necessary to set the fan strength to "3."

When using in the sauna, the mixer should be on the floor.

The intensity of the scent is regulated by sequentially filling the evaporation points of the flavorizer (2-10 drops).





Caution:

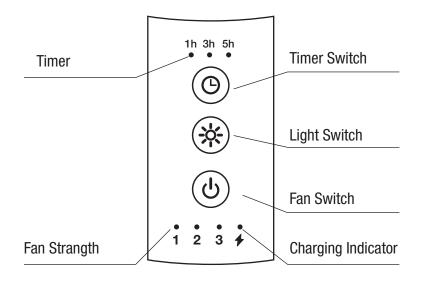
Do not insert hands or foreign objects into the air inlet and outlet to avoid injuries or possible product damage.

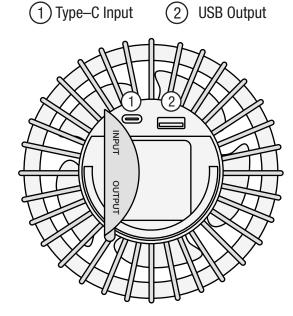
Do not disassemble, change or repair this product by yourself.

Do not charge the product with a voltage exceeding the specified voltage.

Do not put the product into or close to a fire source.

Do not charge this product on the surface of flammable objects such as carpets and quilts.





Parameters

Power Input: DC5.0V/2.0A Operating Current: 0.3-1A Rated Power: $\leq 10w$ Product Weight: 730q

Battery Capacity: 10000mAh Material: ABS/Silica/PCBA/Al alloy Product Size: 180 x 180 x 120 mm

Made in China

Fan functions

Press the on key for the first time
Press the on key for the second time
Press the on key for the third time
Press the on key for the fourth time

Repeat cycle

LED functions

Press the on key for the first time
Press the on key for the second time
Press the on key for the third time
Press the on key for the fourth time

Light off

Light off

Repeat cycle

Timer functions

Press the on key for the first time
Press the on key for the second time
Press the on key for the third time
Press the on key for the fourth time

→ 1H cycle
→ 3H cycle
→ 5H cycle
Press the on key for the fourth time

Repeat cycle

Charging indicator

The blue light stays on when the output USB is working The red light is on when charging The green light stays on when fully charged The red light flashes when the battery is low